Technical specifications EnergyManager

EnergyManager Core		EnergyManager Pro		
Device supply	via internal universal power supply (120–240 V)	Device supply	via external top hat rail power supply (230 V AC/24 V DC; 1.5 A; 3 TE)	
Power input	3W	Power input	2.4 W	
Ambient temperature	-10°C to +50°C	Ambient temperature	-10°C to +50°C	
Housing	Composite	Housing	Composite	
Dimensions (W x H x D)	130 x 130 x 40mm	Dimensions (W x H x D)	108×90×70 mm, 6 HP (horizontal pitch	
Installation type	Wall installation	Installation type	Top-hat rail TS35 (DIN)	
IP rating	IP20	IP rating	IP20	

I/O interfaces and connectable devices				
Ethernet	1x RJ-45 10/100 Mbit			
PLC	AV Home Green Phy			
Terminal connection	2x SO/digital in			
USB	2x USB 2.0 host USB socket type A			

I/O interfaces and connectable devices						
Ethernet	1x RJ-45 10/100 Mbit					
Clamp connection	2x RS485	10 devices per interface				
	2x SO/digital in	1 device per interface				
	1x CAN	MyReserve, AC sensor				
USB	2x USB 2.0 host USB socket type A					





Device software	
Operating system	Linux, Kernel 7.x
Communications platform	EnergyManager Portal (cloud)
Management	Cloud access
Security	VPN tunnel based on the IPSec standard, secure protocols (SSH/SSL, SFTP, HTTPS)
Firmware and app updates	via update server
Language	English, French, German, Spanish, Italian, Dutch, Swedish

EnergyManager Portal			
Supported display media	Desktop PC, tablets, smart phones		
Supported browsers	Google Chrome, Mozilla Firefox, MS Internet Explorer, Apple Safari		
Security	VPN tunnel based on the IPSec standard, secure protocols (SSH/SSL, SFTP, HTTPS)		
Language	English, French, German, Spanish, Italian, Dutch, Swedish		

Technical specifications EnergyManager

Supported i	nverters	and stor	ages				
	Co Ethernet	RS-485	via SO	Unit type	Functions	Energy Manager core	Energy Manager pro
	Х				Measuring/dynamic curtailment *	Х	Х
Fronius			Х		Measuring	Х	Х
	Х			SunSpec-certified	Measuring/dynamic curtailment *	Х	Х
SMA		Х		Older generation	Measuring/dynamic curtailment *		Х
			Х		Measuring	Х	Х
	Х			PLENTICORE, PIKO IQ	Measuring/dynamic curtailment *	Х	Х
KOSTAL		Х		PIKO (established generation)	Measuring/dynamic curtailment *		Х
			Х		Measuring	Х	Х
	Х			coolcept FleX XL	Measuring/dynamic curtailment *	Х	Х
Steca		Х		coolcept	Measuring/dynamic curtailment *		Х
			Х		Measuring	Х	Х
ColorEdge		Х			Measuring		Х
SolarEdge			Х		Measuring	Х	Х
Other Inverters			Х		Measuring	Х	Х
MyReserve		CAN			Measuring/monitoring	Х	Х

Supported electric charging stations						
	Connection	Functions	Energy Manager core	Energy Manager pro		
Keba P30 (X series, C series)	Ethernet	Measuring/switching	Х	Х		

Supported si	Supported smart home components						
	Technology	Supported plugs		Functions	Energy Manager core	Energy Manager pro	
myStrom Smart Home	WLAN	myStrom WiFi Switch	devices with standard plug (Type F, Type J)	Measuring/switching (max 16 A)	Х	Х	
	Z-Wave	Fibaro plugs	devices with standard plug	Measuring/switching (max 11 A)	Х	Х	
Fibaro Home Center	Firmware version	Devolo plugs	devices with standard plug	Measuring/switching (max 13 A)	Х	Х	
	4.0.8.0 and higher	Aeotec plugs	devices with standard plug	Measuring/switching (max 16 A)	Х	Х	

Other electrical loads supported						
	Connection	Functions	Energy Manager core	Energy Manager pro		
Appliances without standard plug	Energy Meter (SO pulse measurement)	Measuring	Х	Х		
EGO Smart Heater	Ethernet	Measuring/switching	Х	Х		
Heating element (fixed wiring)	Digital Extension, EnergyMeter, coupling relay	Measuring/switching		Х		
Hot water pump (SG-ready/with standard plug)	Digital Extension, myStrom WiFi Switch, coupling relay	Measuring/regulating		Х		
Hot water pump (SG-ready/fixed wired)	Digital Extension, EnergyMeter, coupling relay	Measuring/regulating		Х		

Subject to change. Errors excepted. AZ-TDB-PME-1456 | 2019 SOLARWATT GmbH | Extended data sheet EnergyManager | REV 002 | 04/2019 | DE

SOLARWATT GmbH | Maria-Reiche-Str. 2a | 01109 Dresden | Germany | Tel. +49 351 8895 333 | Fax +49 351 8895 100 | www.solarwatt.com Certified acc. to EN ISO 9001 and 50001 | BS OHSAS 18001:2007







Extended datasheet

EnergyManager

Managing energy Energy independence within reach

EnergyManager reduces energy costs for your customers and allows them to look at electricity bills with a sense of relief.

It keeps an eye on all energy flows within your household and automatically actuates many key electrical devices, so that they are powered by free, self-generated solar power and ensure worry-free convenience.

With the EnergyManager, the installer recieves all the installations data at a glance, can provide remote support and help his customers pave the way to a modern and future-oriented energy

Advantages

- An overview of all energy data available anytime, anywhere
- Exploits the full potential of PV system and battery
- Integrates water heating or e-mobility
- Automated switching of appliances when surplus solar power is
- Price guarantee due to self-generation of power
- Maximum data security





Our service

Full Coverage

On purchasing a SOLARWATT system solution*

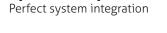
Guaranty of origin

Quality Made in Germany

* As specified in insurance conditions

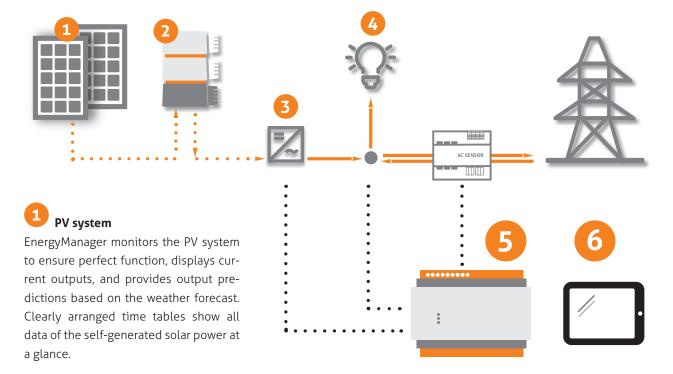
Competent Consulting Experts via hotline or on location

MyReserve ready





EnergyManager



MyReserve batteries

EnergyManager can use the weather forecast to make predictions on the extent and time of expected outputs. It supplies this information to MyReserve, , which then intelligently adjusts its charging strategy to the expected power yield situation. The EnergyManager Portal also displays all battery data in a transparent format.

EnergyManager communicates with all inverters via Ethernet, an RS-485 interface or SO and is therefore ideally suited for retrofitting existing PV systems. An Ethernet or RS-485 interface allows EnergyManager to satisfy statutory requirements on dynamic curtailment . Since EnergyManager actively takes household consumption into account, only a minimum has to be curtailed.

Electrical devices in households

By connecting important energy consumers of the household to the EnergyManager, it can be ensured that they are operated as much as possible with cost-effective solar power. This leads to greater internal consumption while reducing costs and retaining the same level of comfort and convenience.



EnergyManager

The EnergyManager is the centerpiece, that ensures optimum use of the combination of a PV system and battery – maximum independence at minimum costs.

- Detect and analyze electricity flows
- Monitor power guzzlers
- Switch appliances on and off intelligently

Energy data

EnergyManager Portal and InstallerCenter allow users to view their energy data via Internet – on a computer, tablet or smart-

EnergyManager Portal for end customers

- · Obtain all energy data wherever you are
- Meter and switch electrical devices conveniently
- Benefit from maximum data security (online banking stan-

InstallerCenter for electrical installers

- Monitor EnergyManager installations online
- Identify problems and their causes automatically
- Access all EnergyManager configurations remotely

EnergyManager solar optimization – key to independence

The EnergyManager monitors the current solar energy production and consumption in the household at all times to determine whether surplus solar power is available.

The Energy Manager can control many important home appliances, so they can be powered with free, self-generated solar power - allowing users to save money, gain independence, and reduce their impact on the environment.



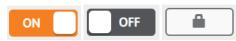
Solar optimization with the EnergyManager Portal

There are three ways to switch appliances and thus optimize their consumption with the EnergyManager Portal:

Manual

available for switching and optimizing consumption. The app can be used to switch an appliance on or off directly using a digital switch.

The None icon shows that manual switching is not possible – because it's not conducive to the appliance's functions, for example.



Time-controlled (switching without solar optimization)

Time control allows the EnergyManager Portal user to set specific times when an appliance is switched on or off, no matter whether there is surplus solar power or not.



Solar-optimized (switching with solar optimization)

The Control app in the EnergyManager Portal shows all appliances If solar optimization is activated, the appliance concerned is automatically switched on when there is a surplus of solar power. The user can configure the activation threshold and a minimum runtime and/or a minimum rest period for the appliance.

> If several appliances are activated for solar optimization a prioritization can be easily determined in the EnergyManager Portal. This prioritization specifies which device should benefit from surplus solar power first.



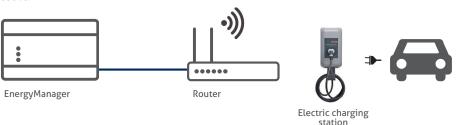
If the consumption strategy for devices is to be a combination of solar optimization and time control, the EnergyManager Portal also offers the option of defining time periods in which solar optimization is compulsively deactivated.

Hardware options for solar optimization

Optimization using Ethernet connection

Example: Charging of electric vehicles

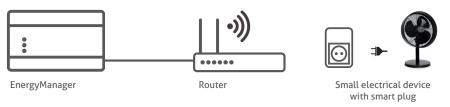
The charging station is connected to EnergyManager via the router using an Ethernet



Optimization using smart plug connection

Example: Small electrical devices with standard plug

A smart plug is connected between the device and socket, communicating with the EnergyManager via the router.



Optimization using coupling relay connection

Example: heat pump or immersion heater

A relay and, consequently, a signal are controlled via the digital extension. This is used to implement the (SG-ready) heat pump.

